

INSTALLATION INSTRUCTIONS

Recessed Trim / Adjustable _299Lighting

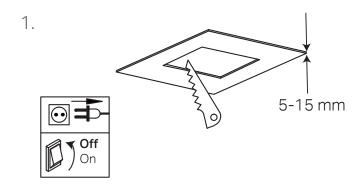
FOSS RECESSED

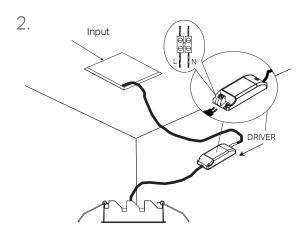


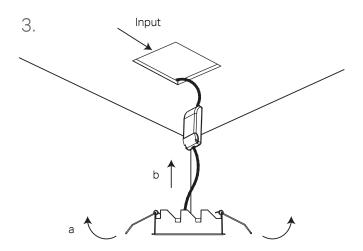
FOSS RECESSED

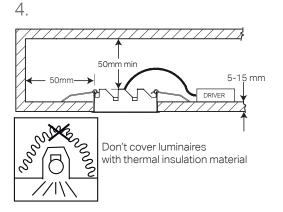
INSTALLATION INSTRUCTIONS

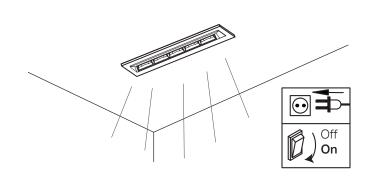
Cut Out		
1 Module	38 x 38 mm	
2 Modules	65 x 38 mm	PP
5 Modules	138 x 38 mm	
10 Modules	271 x 38 mm	











Safety Notes

The safety of this luminaire is guaranteed only if you comply with these instructions; remember to conserve in a safe place Ensure adequate voltage and frequency is supplied to the equipment

5.

Disconnect from the main power before performing or any maintenance

The installation should be carried out by qualified personnel

For indoor use only

